# 2000 Test Pad™

# 2207 T1/T3 Wireless Field Services Module




## **Product Highlights**

- Easy-to-use, touch-screen graphical user interface (GUI) simplifies and expedites testing
- Modular 2000 Test Pad architecture enables up-to-date support for established and emerging technologies in a single platform
- Engineered for the field with rugged construction, lightweight design, and battery-powered operation
- Dual PCMCIA slots support easy installation of future upgrades and bring added testing functionality and versatility
- Automated testing features minimize training costs and testing complexity
- Combined with DS1, DS3, ISDN PRI and GSM features, the 2207 is an all-in-one solution for high-speed testing the TDM portion of wireless networks

# **Application Highlights**

- Isolate and troubleshoot physical layer problems associated with data or other services
- Verify proper network routings and signal delays to ensure all fractional T1 channel signals are terminated properly and with the correct timing
- Monitor network voice quality and signaling
- Test the ability of a PBX/Switch to handle incoming calls
- Verify or troubleshoot ISDN PRI service
- Qualify DS3 circuits with an array of BERT patterns
- Analyze DS1 tributaries at DS3 access points
- Monitor the quality of Global System for Mobile Communications (GSM) digital wireless traffic

The 2207 T1/T3 Wireless Field Services Module adds digital wireless network test capabilities as well as standard T1 and ISDN PRI qualification and troubleshooting applications to the 2000 Test Pad. It supports GSM network testing from a T1 access point to quickly and accurately diagnose and differentiate wireless service problems from T1 problems. Use the 2207 between the base station and the switch without disrupting revenue-generating traffic.





## **Function Highlights**

- DS1 signal analysis and BER testing with standard and advanced stress patterns
- Dual DS1 receivers for in-service monitoring and drop-and-insert testing
- DS3 BER testing analysis with patterns for both M13 and C-bit framing
- Drop DS1 channels from a DS3 signal for testing or monitoring
- Monitor, place, or receive calls over T1 voice trunks and analyze signaling bits
- Transmit and measure tones on individual PCM channels
- · ISDN PRI call placement and receipt, backup D-Channel and NFAS testing, and Layer three Q.931 results
- VT100 Emulation for equipment configuration and results monitoring
- Monitor and test GSM traffic from a T1 access point

In addition to its digital wireless network test capability, the 2207 includes the TestMATE automated T1 bit error rate testing option which enables both experienced and novice technicians to quickly and accurately install and maintain T1 networks.

The 2207 T1/T3 Wireless Module also provides the capability to monitor GSM traffic from a T1 access point non-intrusively. It displays a real-time overview of traffic activity on all 24 DS0 channels and four sub-channels.



# **Applications**

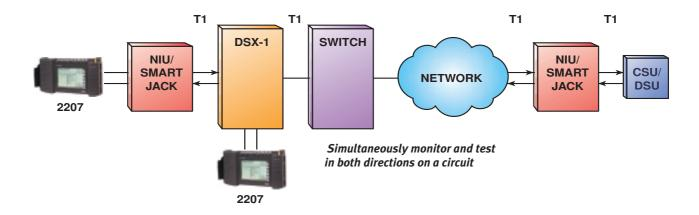
The 2207 is designed to simplify testing of today's complex networks by adding the key functionality required to ensure performance of digital wireless networks. Programmed with highly integrated applications for in-service and out-of-service testing, the 2207 tests at both the pipeline and service levels to ensure that your network is performing as advertised. Applications include:

#### DS1 Physical Layer Testing

Whether provisioning or troubleshooting T1 service, often the first step is to verify proper circuit operation throughout the network by testing the physical layer. Typical requirements include BER testing, signal, alarm, and timing tests to ensure proper performance of T1 network connections.

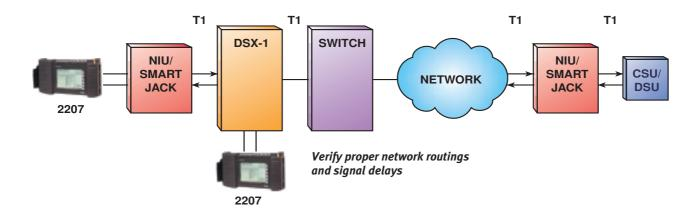
BER testing is typically conducted from the customer premises at an NIU or HTU-R. To identify and sectionalize circuit problems from network equipment faults, the 2207 provides the capability to monitor and perform BER testing in both directions of a circuit simultaneously. The use of standard or user-programmable loopcodes to loop-back network equipment allows for further sectionalization of network troubles. In addition to commonly used BER testing patterns such as QRSS, the 2207 also offers several industry-recommended advanced stress patterns, including 55 Octet and T1 Daly to ensure network performance.

Advanced timing analysis allows the technician to pinpoint signal delays, timing slips, and mismatches between switch and remote equipment.



#### Fractional T1 Channel Testing

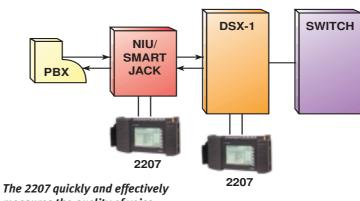
The 2207 qualifies of fractional T1 service to verify proper network routings and signal delays ensuring that all channel signals are terminated properly and with the correct timing. In rural locations or on the outer reaches of the service area, it is often critical to isolate single-circuit faults without disrupting the entire line.



#### VF Channel Access and PCM TIMS

When problems with voice service arise, the ability to quickly and effectively measure the quality of voice transmissions on the network circuit is required. By monitoring data or signaling bits, the 2207 can check and verify individual channels without disrupting network traffic. Transmitting and measuring tones on an individual PCM channel utilizing the 2207's in-service channel access affects only the channel under test and provides a further level of performance analysis without impacting other revenue-generating channels. The 2207 provides TIMS measurements such as:

- Level
- Frequency
- Signal to Noise Ratio
- Noise (C-Message and C-Notch filters)



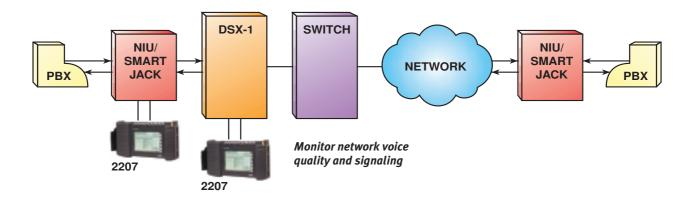
ne 2207 quickly and effectively measures the quality of voice transmissions on the network circuit

#### Signaling

After testing the physical layer when provisioning or troubleshooting T1 voice trunks, it is also necessary to test the transmission and signaling performance of the circuit to verify the ability of a switch or PBX to handle incoming calls and ensure switch-to-switch communications. By placing, receiving, or monitoring voice calls, connectivity can be verified. Capture and display of digits, signaling events, and signaling bits provides a more detailed level of analysis.

The 2207 also simultaneously displays physical layer results so comprehensive testing of the voice trunk can be completed in a matter of minutes. The 2207 provides signaling and voice results such as:

- DP, DTMF, MF digit recognition
- · Inter-event/digit delay mesurements
- Event/digit duration measurements
- · Speaker/Mircophone or handset functionality for checking voice integrity
- Signaling (ABCD) bits



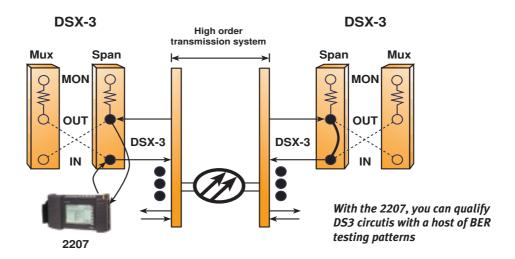
#### DS3 Testing

The first step in provisioning DS3 circuits is qualifying the physical layer. The 2207 provides the ability to qualify DS3 circuits with an array of BER testing patterns for both M13 and C-bit framing and supports the verification of frame synchronization on the circuit.

For more comprehensive and flexible testing, it is also often necessary to insert test patterns or tones on single, multiple, or all DS1 channels within the DS3 circuit. The 2207 DS3 BER testing measurements include:

- DS3 FEAC loopback codes
- Advanced stress patterns
- · Signal level and frequency
- · Insertion of logic and frame errors

A final level of analysis is provided by dropping DS1 channels from the DS3 signal for testing or monitoring individual channels.

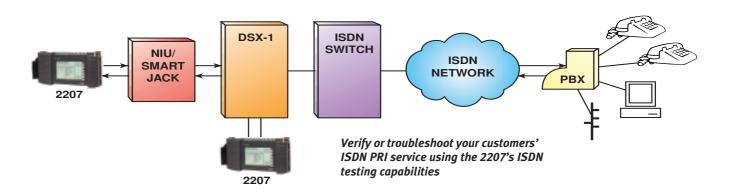


#### ISDN PRI Testing

After the physical layer has been verified, testing during the provisioning of ISDN service is typically performed at the customer premises by emulating a TE device, such as a PBX, to place and receive voice and data calls. The 2207 supports multiple call types and provides call status results and progress reports for an additional level of detail to ensure calls are successfully established. The reports are also useful for troubleshooting calls that are not established. When multiple PRI lines are in use at the same location, it is often necessary to perform back-up D-Channel and NFAS testing.

By simultaneously providing the user with physical layer (T1), layer 2 (LAPD), and layer 3 (Q.931) results as well as plain text decodes, the 2207 provides an efficient means to verify or troubleshoot the ISDN PRI service. The 2207 tests PRI lines allowing the following:

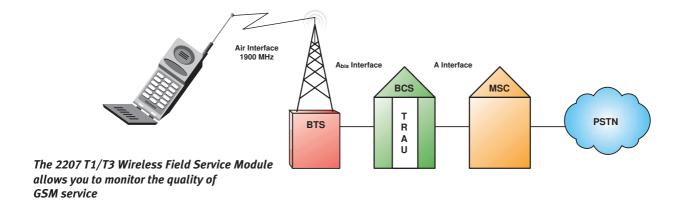
- Test multiple call types including voice, 56K, 64K, Nx56K, Nx64K, and H0 to verify correct switch translations for both inbound and outbound calls.
- Test data services (calls) using BER testing patterns
- Place and receive calls
- Receive call status results which provide a summary of calls
- Receive English decodes of layer 3 cause codes
- Receive full layer 3 Q.931 decodes, with the ability to print
- Place and receive calls on either T1 (secondary or primary) for NFAS configurations
- Switch from Standby D-Channel to Inservice D-Channel for verification of D-Channel back-up operation in NFAS configurations



#### GSM Testing

When provisioning or troubleshooting GSM networks, it is necessary to verify both voice quality and connectivity. Non-intrusively monitoring traffic—including voice conversations and service statistics from a T1 access point verify the A<sub>bis</sub> interface between the Base Tranceiver Station (BTS) and Base Station Controller (BSC)—provides a comprehensive measure of network and circuit performance. This also allows for sectionalization of trouble between different network elements. Finally, the 2207 can be configured to simultaneously display both service and physical layer (T1) results and provide quick and easy differentiation between GSM service problems and T1 problems. The 2207 supports the following tests and measurements:

- Full rate and enhanced full rate traffic monitoring
- GSM traffic results including TRAU frame type values
- TRAU framing results
- Speaker/Microphone or handset functionality for checking voice integrity
- GSM LAP-D signaling results
- GSM Measurement Report message results such as average uplink signal quality and signal level



# **Technical Specifications**

#### Physical Characteristics

Overall Dimensions:

7.5 x 11.5 x 2.25 in. (19 x 29.2 x 5.7 cm)

Weight:

4.25 lb. (1.93 kg), with battery

#### **Environment**

Temperature Range

Operating:

32°F to 122°F (0°C to 50°C)

Storage:

-40°F to 167°F (-40°C to 75°C)

Humidity:

10% to 90% relative humidity,

non-condensing

#### **Power Requirements**

AC Adapter:

100-220 at 60 Hz or

200-240 at 50Hz VAC

to 19 VDC, 2.37 AMPS

Charging Time:

Maximum of 2 hours from full

discharge

Battery Type:

10.8 V NiMH

Operating Time:

Typically 3 hours on a full charge (DS1

operation only)

Typically 2 hours on a full charge (DS3

operation only)

#### Display

6-inch diagonal graphic LCD color

display

### Input and Output Connectors

Bantam (4) and RS-232 (printer operation)

#### Input Impedance

BRIDGE:

≥1000 $\Omega$ 

TERM:

 $100\Omega_{\pm}5\%$ 

DSX-MON:

 $100\Omega_{\pm}5\%$ 

#### Receive Level

**BRIDGE or TERM:** 

+6 to -35 dBdsx

DSX-MON:

+6 to -24 dBdsx (of resistive loss)

#### Line Build Out (LBO)

Range:

0, -7.5, -15.0, -22.5 dB

Accuracy:

±1 dB at 772 kHz

#### **Transmit Timing Sources**

Internal Clock, Recovered Clock

#### Line Codes

AMI, B8ZS

DS3 specifications (optional)

#### Input and Output Connectors

WECO 560A

#### *Impedance*

75 $\Omega$ , nominal unbalanced to ground

#### Receiver (Single) Frequency

44.736 Mb/s ±300 ppm

#### Level (From Output or Monitor Jack)

HIGH:

Accepts nominal 1.2 Vp, 0 ft of cable from high source

DSX:

Accepts nominal 0.6 Vp, 450 ft of cable from high source

LOW:

Accepts nominal 0.3 Vp, 900 ft of cable from high source

# Transmitter (Single) Frequency

44.736 Mb/s ±20 ppm

#### Line Build Out (LBO)

HIGH:

Nominal 1.2 Vp signal meets ANSI specification

T1.102-1993 and ITU-T G.703 when subjected to 450 feet of cable loss

DSX:

Nominal 0.61 Vp signal meets ANSI specification

T1.102-1993 and ITU-T G.703

LOW:

Nominal 0.31 Vp

#### Line Code

B3ZS

# **Ordering Information**

#### User Interface Module

TTC2000-C 2000 Test Pad with color display

(includes kickstand, AC adapter/changer, hanging strap, and printer cable)

**Application Modules** 

TB2207-DS1 2207 DS1 Wireless Communications Analyzer
TB2207-DS3 2207 DS1/DS3 Wireless Communications Analyzer

#### Additional Application Modules Available

2209 T1/T3 Field Services Module 2109 Copper Analyzer Module 2357 DSL Broadband Services Module 2230 E1/Data Communications Analyzer 2310 SONET Field Services Module 2416 SDH Field Services Module

#### **Analyzer Options**

TB2207-ASP Advanced Stress Patterns

TB2207-FT1 Fractional T1
TB2207-TIM VF PCM TIMS
TB2207-SIG Signaling

TB2207-PRI Primary Rate ISDN

TB2207-ILE Intelligent Line Equipment
TB2207-GSM PCS-1900 (GSM) VF Option
TB2207-HDLC Fractional HDLC Option
VT100 Emulation

TB2207-EXPERT TestMATE

#### **Optional Accessories**

AC-31705 External Battery Charger

AC-31905 Cigarette Lighter Adapter/Charger

BA-014081 Replacement Battery

CC-44581 Carrying Case/Tilt Stand (includes adjustable strap)

CC-44605 Carrying Case, Large Soft

CC-45158 Carrying Case, Multi-Mode (soft)

#### Package Descriptions

2207-P1 Field Service Package
2207-P2 DS3/DS1 Package
2207-P3 DS1 Package

NOTE: Specifications, terms, and conditions are subject to change without notice.

© Copyright 2001, Acterna, LLC., doing business as Acterna. All rights reserved. Acterna, The Keepers of Communications, and its logo are trademarks of Acterna, LLC. All other trademarks and registered trademarks are the property of their respective owners.

Global Headquarters 20400 Observation Drive Germantown, Maryland 20876-4023 USA Toll Free 1 800 638 2049 Tel +1 301 353 1550 Fax +1 301 444 8468 www.acterna.com

20400 Observation Drive Germantown, Maryland 20876-4023 USA Toll Free 1 800 638 2049

**Regional Sales Headquarters** 

Tel +1 301 353 1550 Fax +1 301 444 8468

#### **Latin America**

**North America** 

Av. Eng. Luis Carlos Berrini, 936 8/9 Andar 04571-000 Sao Paulo, SP Brazil Tel +55 11 5503 3800 Fax +55 11 5505 1598

#### Asia Pacific

42 Clarendon Street PO Box 141 South Melbourne, Victoria 3205 Australia

Tel +61 3 9690 6700 Fax +61 3 9690 6750

#### Western Europe

Arbachtalstrasse 6 72800 Eningen u.A.

Germany Tel +49 7121 86 2222 Fax +49 7121 86 1222

#### Eastern Europe, Middle East & Africa

Elisabethstrasse 36 PO Box 13 2500 Baden Austria Tel +43 2252 85 53

Tel +43 2252 85 521 0 Fax +43 2252 80 727

 $1^{\rm st}$  Neopalimovskiy Per. 15/7 (4th floor) 119121 Moscow Russia

Tel +7 095 248 2508 Fax +7 095 248 4189





Acterna is present in more than 80 countries. To find your local sales office, go to www.acterna.com

